# Informatics Practices (2024-25) CLASS XI Code No. 065

## 1. Prerequisite. None

### 2. Learning Outcomes

At the end of this course, students will be able to:

- Identify the components of computer system.
- Create Python programs using different data types, lists and dictionaries.
- Understand database concepts and Relational Database Management Systems.
- Retrieve and manipulate data in RDBMS using Structured Query Language
- Identify the Emerging trends in the fields of Information Technology.

### 3. Distribution of Marks and Periods

Unit No	Unit Name	Marks	Periods Theory	Periods Practical	Total Period
1	Introduction to computer system	10	10	-	10
2	Introduction to Python	25	35	28	63
3	Database concepts and the Structured Query Language	30	23	17	40
4	Introduction to Emerging Trends	5	7	-	7
	Practical	30	-	-	-
	Total	100	75	45	120

## 4. Unit Wise syllabus

### **Unit 1: Introduction to Computer System**

Introduction to computer and computing: evolution of computing devices, components of a computer system and their interconnections, Input/output devices.

Computer Memory: Units of memory, types of memory – primary and secondary, data deletion, its recovery and related security concerns.

Software: purpose and types – system and application software, generic and specific purpose software.


### **Unit 2: Introduction to Python**

Basics of Python programming, execution modes: - interactive and script mode, the structure of a program, indentation, identifiers, keywords, constants, variables, types of operator, precedence of operators, data types, mutable and immutable data types, statements, expression evaluation. comments, input and output statements, data type conversion, debugging.

Control Statements: if-else, if-elif-else, while loop, for loop

Get More Learning Materials Here : 📕





Lists: list operations - creating, initializing, traversing and manipulating lists, list methods and built-in functions - len(),list(),append(),insert(), count(),index(),remove(), pop(), reverse(), sort(), min(),max(),sum()

Dictionary: concept of key-value pair, creating, initializing, traversing, updating and deleting elements, dictionary methods and built-in functions – dict(), len(), keys(), values(), items(), update(), del, clear()

### Unit 3: Database concepts and the Structured Query Language

Database Concepts: Introduction to database concepts and its need, Database Management System.

Relational data model: Concept of domain, tuple, relation, candidate key, primary key, alternate key

Advantages of using Structured Query Language, Data Definition Language, Data Query Language and Data Manipulation Language, Introduction to MySQL, creating a database using MySQL, Data Types

Data Definition: CREATE DATABASE, CREATE TABLE, DROP, ALTER

Data Query: SELECT, FROM, WHERE with relational operators, BETWEEN, logical operators, IS NULL, IS NOT NULL

Data Manipulation: INSERT, DELETE, UPDATE

## Unit 4: Introduction to the Emerging Trends


Artificial Intelligence, Machine Learning, Natural Language Processing, Immersive experience (AR, VR), Robotics, Big data and its characteristics, Internet of Things (IoT), Sensors, Smart cities, Cloud Computing and Cloud Services (SaaS, IaaS, PaaS); Grid Computing, Block chain technology.

### **Practical Marks Distribution**

S.No.	Unit Name	
1	Problem solving using Python programming language	11
2	Creating database using MySQL and performing Queries	7
3	Practical file (minimum of 14 python programs, and 14 SQL queries)	7
4	Viva-Voce	5
	Total	30

Get More Learning Materials Here : 💻





## 5. Suggested Practical List

## 5.1 Programming in Python

- 1. To find average and grade for given marks.
- 2. To find sale price of an item with given cost and discount (%).
- 3. To calculate perimeter/circumference and area of shapes such as triangle, rectangle, square and circle.
- 4. To calculate Simple and Compound interest.
- 5. To calculate profit-loss for given Cost and Sell Price.
- 6. To calculate EMI for Amount, Period and Interest.
- 7. To calculate tax GST / Income Tax.
- 8. To find the largest and smallest numbers in a list.
- 9. To find the third largest/smallest number in a list.
- 10. To find the sum of squares of the first 100 natural numbers.
- 11. To print the first 'n' multiples of given number.
- 12. To count the number of vowels in user entered string.
- 13. To print the words starting with a alphabet in a user entered string.
- 14. To print number of occurrences of a given alphabet in each string.
- 15. Create a dictionary to store names of states and their capitals.
- 16. Create a dictionary of students to store names and marks obtained in 5 subjects.
- 17. To print the highest and lowest values in the dictionary.

## 5.2 Data Management: SQL Commands

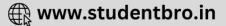
- 1. To create a database
- 2. To create student table with the student id, class, section, gender, name, dob, and marks as attributes where the student id is the primary key.
- 3. To insert the details of at least 10 students in the above table.
- 4. To display the entire content of table.
- 5. To display Rno, Name and Marks of those students who are scoring marks more than 50.
- 6. To display Rno, Name, DOB of those students who are born between '2005- 01-01' and '2005-12-31'.

## Suggested material

NCERT Informatics Practices - Text book for class - XI (ISBN- 978-93-5292-148-5)

Get More Learning Materials Here : 📕





## **Project Work**

The aim of the class project is to create tangible and useful IT application. The learner may identify a real-world problem by exploring the environment. e.g. Students can visit shops/business places, communities or other organizations in their localities and enquire about the functioning of the organization, and how data are generated, stored, and managed.

The learner can take data stored in csv or database file and analyze using Python libraries and generate appropriate charts to visualize.

Learners can use Python libraries of their choice to develop software for their school or any other social good.

Learners should be sensitized to avoid plagiarism and violation of copyright issues while working on projects. Teachers should take necessary measures for this. Any resources (data, image etc.) used in the project must be suitably referenced.

The project can be done individually or in groups of 2 to 3 students. The project should be started by students at least 6 months before the submission deadline.

S. No.	Unit Name	Marks
1	Programs using Pandas and Matplotlib	8
2	SQL Queries	7
3	Practical file (minimum of 15 programs based on Pandas, 4 based on Matplotlib and 15 SQL queries must be included)	
4	Project Work (using concepts learned in class XI	5
5	Viva-Voce	5
	TOTAL	30

## **Practical Marks Distribution**

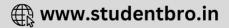
### **5. Suggested Practical List**

### 5.1 Data Handling

- 1. Create a panda's series from a dictionary of values and a ndarray
- 2. Given a Series, print all the elements that are above the 75th percentile.

Get More Learning Materials Here : 📕





- 3. Create a Data Frame quarterly sales where each row contains the item category, item name, and expenditure. Group the rows by the category and print the total expenditure per category.
- 4. Create a data frame for examination result and display row labels, column labels data types of each column and the dimensions
- 5. Filter out rows based on different criteria such as duplicate rows.
- 6. Importing and exporting data between pandas and CSV file

### 5.2 Visualization

- 1. Given the school result data, analyses the performance of the students on different parameters, e.g subject wise or class wise.
- 2. For the Data frames created above, analyze, and plot appropriate charts with title and legend.
- 3. Take data of your interest from an open source (e.g. data.gov.in), aggregate and summarize it. Then plot it using different plotting functions of the Matplotlib library.

### 5.3 Data Management

- 1. Create a student table with the student id, name, and marks as attributes where the student id is the primary key.
- 2. Insert the details of a new student in the above table.
- 3. Delete the details of a student in the above table.
- 4. Use the select command to get the details of the students with marks more than 80.
- 5. Find the min, max, sum, and average of the marks in a student marks table.
- 6. Find the total number of customers from each country in the table (customer ID, customer Name, country) using group by.
- 7. Write a SQL query to order the (student ID, marks) table in descending order of the marks.

